



EIREER only displayed when activated

ERR No errors!

Error sensor 1 (interruption)

Error sensor 2 (short circuit)

ELEFIR Reset error









Function check activated





Parameter menu







The version indicates the development status

to the technician

of the control engineering



Activate input

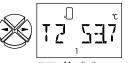
Confirm entry

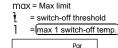
Change program





















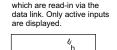
Temperature sensor T3



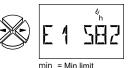








Values of external sensors











external value is set to 0.

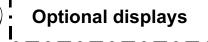
Activate input

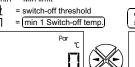
Confirm entry

Change value



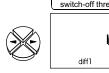
has been read. In this cease the







Confirm entry



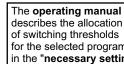





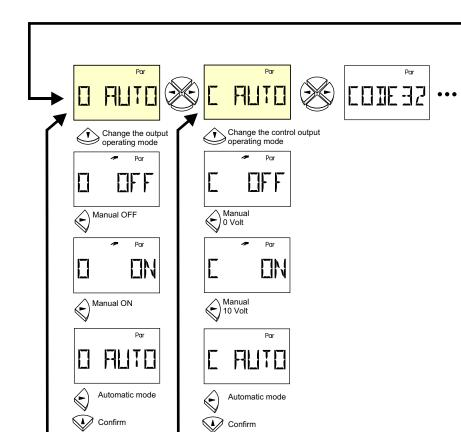




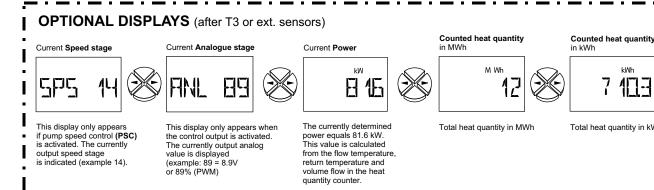








back





access menu

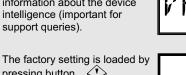
change (flashing text = ready for entering)

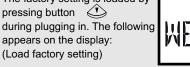
confirm

All display segments are momentarily displayed when the device is started up.



After startup the type designation and the version number are again shown in the display. This gives information about the device intelligence (important for support queries).







Par

Parameter menu ESR21 vers. 7.9

back

## German/English/ International (es-fr-it) ENGL - 🐼 Setting options: KTY = semiconductor sensor PT = PT 1000 sensor GBS = radiation sensor <25 = fixed value25°C <S1 = sensor value acceptance DIG = digital input OFF = sensor OFF S3 only: VSG = volume flow encoder (pulse) if VSG => LPI (litres/pulse) for the sensor position: on the control function.

## Main menu ESR21

